

Voltage monitoring in 3-phase mains

Monitoring relays - ENYA series

Monitoring of phase sequence and phase failure

Monitoring of asymmetry

Connection of neutral wire optional

Supply voltage = measuring voltage

2 change over contacts

Width 35 mm

Installation design



Technical data

Monitoring of phase sequence and phase failure, connection of neutral wire optional.

2. Time ranges

Adjustment range

fixed, approx. 100ms Tripping delay:

3. Indicators

Green LED ON: indication of supply voltage Yellow LED ON/OFF: indication of relay output

4. Mechanical design

Self-extinguishing plastic housing, IP rating IP40 Mounted on DIN-rail TS 35 according to EN 60715

Mounting position: any

Shockproof terminal connection according to VBG 4 (PZ1 required),

IP rating IP20

Tightening torque: max. 1Nm

Terminal capacity:

1 x 0.5 to 2.5mm2 with/without multicore cable end

1 x 4mm2 without multicore cable end

2 x 0.5 to 1.5mm2 with/without multicore cable end 2 x 2.5mm2 flexible without multicore cable end

5. Input circuit

Tolerance:

(=measured voltage) Supply voltage:

Terminals: (N)-L1-L2-L3

Rated voltage U_N: see table ordering information or

printing on the unit -30% to +30% of U, 11VA (1,2W)

Rated consumption: Rated frequency: a.c. 48 to 63Hz Duty cycle: 100% Reset time: 500ms

Hold-up time:

Drop out voltage: >20% of the supply voltage III (in accordance with IEC 60664-1) Overvoltage category:

Rated surge voltage:

6. Output circuit

2 potential free change over contacts Rated voltage: 250V a.c.

Switching capacity: 1250VA (5A / 250V AC) Fusing: 5A fast acting 20 x 106 operations Mechanical life: Electrical life: 2 x 105 operations

at 1000VA resistive load

Switching frequency: max. 6/min at 1000VA resistive load (in accordance with IEC 60947-5-1)

Overvoltage category: III (in accordance with IEC 60664-1) Rated surge voltage: 6kV

7. Measuring circuit

Measuring variable: 3(N)~, sinus, 48 to 63Hz Measuring input: (=supply voltage) Terminals: (N)-L1-L2-L3 Overload capacity: determined by tolerance

specified for supply voltage

Input resistance: III (in accordance with IEC 60664-1) Overvoltage category:

Rated surge voltage: 6kV

8. Accuracy

≤5% (of nominal value) Base accuracy:

≤5% Adjustment accuracy: Repetition accuracy: ≤2% Voltage influence:

≤0.05% / °C Temperature influence:

9. Ambient conditions

Ambient temperature: -25 to +55°C -25 to +70°C Storage temperature: -25 to +70°C Transport temperature: Relative humidity: 15% to 85%

(in accordance with IEC 60721-3-3 class 3K3)

Pollution degree: 2, if built in 3

(in accordance with IEC 60664-1)

10. Weight

110g Single packing:

Functions

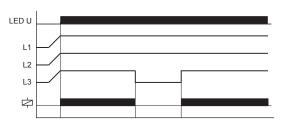
Phase sequence monitoring

When all the phases are connected in the correct sequence and the measured asymmetry is less than the fixed value, the output relay switches into on-position (yellow LED illuminated). When the phase sequence changes, the output relay switches into off-position (yellow LED not illuminated).



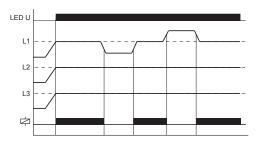
Phase failure monitoring

As soon as one of the three phases fails, the output relay R switches into off-position (yellow LED not illuminated).

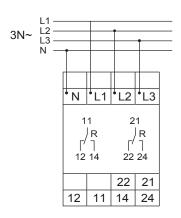


Asymmetry monitoring

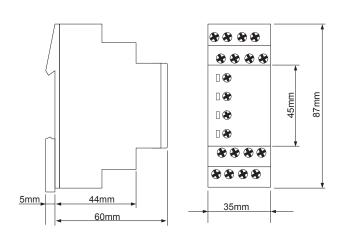
The output relay R switches into off-position (yellow LED not illuminated) when the asymmetrie exceeds the value set at the ASYM-regulator. Reverse voltages of a consumer (e.g. a motor which continues to run on two phases only) do not effect the disconnection.



Connections



Dimensions



Ordering information

Туре	Rated voltage U _N	Switching thresholds	Part. No.
E3PF400VSY02	3(N)~ 400/230V	Asymmetrie 5%25%	1341300

RELEASE 2012/03

Subject to alterations and errors

